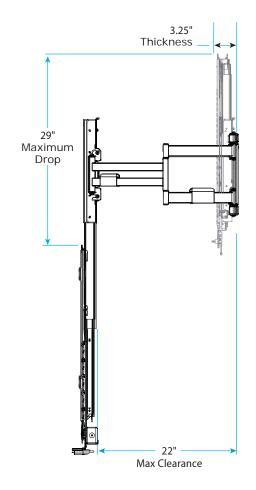
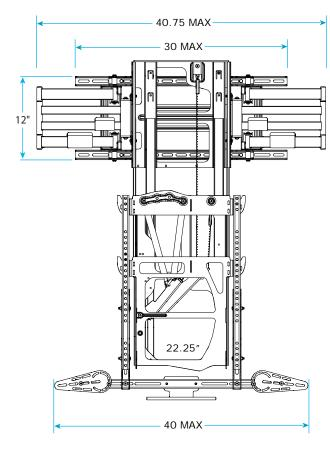
## **Mantel**Mount







## MantelMount MAX1 Pull Down and Swivel TV Mount

TV Weight Capacity: 20-90 pounds

TV Size: 50" to 86" (With Soundbar)

55" to 86" (Without Soundbar)

Maximum Lowering Distance: 29"
Thickness from Wall: 3.25"
Max Mantel Clearance 22

Weight: 65lb

Package Dimensions: 44.5" x 20" x 6"

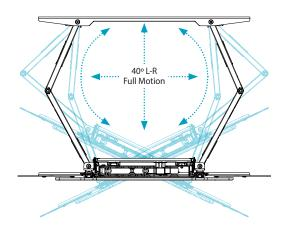
Swivel: 40° Left and 40° Right

Steel Thickness: 3mm

**VESA Pattern**: Up to  $600 mm \times 600 mm$ 

**ADDL Features:** Wall Plate Covers, Horizontal

Sound Bar Adapter, Heat Sensor Handle



MINB 13 DIFFIELS OF SOLD DIAGRAM TO