BRONZE LCR

ON-WALL, IN-WALL, IN-ROOM, IN-CEILING, CENTER



BRONZE LCR

ON-WALL, IN-WALL, IN-ROOM, IN-CEILING, CENTER

Triad's Bronze LCR fills media rooms and smaller home theaters with powerful, rich sound with compact 5 1/4" drivers, controlled sound reproduction, and superior dialogue quality. Each version of the Bronze LCR executes the same acoustic excellence while providing a variety of aesthetic options to complement your decor.

In an industry of generic, mass-produced products, Triad combines craftsmanship and customization in each order. Handcrafted in the US using the finest materials and components, Triad's fully engineered, sealed, and internally braced MDF enclosures deliver intricate acoustics and effortless playback, actualizing the artist's intent.

Complete the full surround sound experience by pairing with Triad Surrounds, Satellites, and Subs. Distinguished by its custom paint matching and veneer finishes, Triad speakers achieve unobtrusive elegance while retaining the integrity of sound. Experience dynamic detail and luxury listening at home with the Triad Bronze LCR.

FEATURES

- Fully engineered, premium MDF enclosure
- Acoustic suspension, two-way, compact design
- AcoustiPerf metal grill
- Complimentary paint matching available

ON-WALL

• Option for custom lengths/hardwood veneer

IN-ROOM

• Option for hardwood veneer

IN-CEILING

- 45-degree angled baffle
- Fits between ceiling joists

CENTER

- Pairs with Bronze LCRs or Bronze LR-Hs
- Horizontal design



TRIAD BRONZE LCR ON-WALL, IN-WALL, IN-ROOM, IN-CEILING, CENTER

SPECIFICATIONS

MATERIALS	ON-WALL	IN-WALL/4	IN-ROOM	IN-CEILING/8	CENTER
Tweeter	(1) 1" (25 mm)	(1) 1" (25 mm)	(1) 1" (25 mm)	(1) 1" (25 mm)	(1) 1" (25 mm)
Tweeter type	Fabric dome	Fabric dome	Fabric dome	Fabric dome	Fabric dome
Woofer size	(2) 5 ¹ /₄″ (14 cm)	(2) $5^{1}/_{4}$ " (14 cm)	(2) $5 \frac{1}{4}$ (14 cm)	(2) 5 ¹ /₄″ (14 cm)	(2) 5 ¹ /₄″ (14 cm)
			.,,,.,,		
Woofer type	Paper/fiber blend	Paper/fiber blend	Paper/fiber blend	Paper/fiber blend	Paper/fiber blend
PERFORMANCE	ON-WALL	IN-WALL/4	IN-ROOM	IN-CEILING/8	CENTER
Recommended amplifier power	50 - 200W	50 - 200W	50 - 200W	50 - 200W	50 - 200W
Impedance	4 ohm	4 ohm	4 ohm	4 ohm	4 ohm
Sensitivity (dB @ 2.83V, 1 m)	89 dB	90 dB	89 dB	90 dB	89 dB
Peak output (measured, 1 m)	112 dB	112 dB	112 dB	112 dB	112 dB
Frequency response (+/- 3 dB)	80 Hz - 20 kHz	80 Hz - 20 kHz	80 Hz - 20 kHz	80 Hz - 20 kHz	80 Hz - 20 kHz
DIMENSIONS	ON-WALL	IN-WALL/4	IN-ROOM	IN-CEILING/8	CENTER
DIMENSIONS Cabinet specifications (L × W × D)	ON-WALL 28 to 48 × 10 × 4" (71.1 to 121.9 × 25.4 × 10.1 cm)	IN-WALL/4 19 × 10 ³ /₄ × 3 ¹⁵ / ₁₆ ″ (48.3 × 27.3 × 9.9 cm)	IN-ROOM 15 ¹/₂ × 7 ³/₁₅ × 9 ¹/₄″ (39.4 × 19.2 × 23.6 cm)	IN-CEILING/8 13 ¹ / ₂ × 13 ¹ / ₂ × 8" (34.3 × 34.3 × 20.3 cm)	<u>CENTER</u> 15 ¹ / ₂ × 7 ⁹ / ₁₆ × 9 ¹ / ₄ " (39.4 × 19.2 × 23.6 cm)
Cabinet specifications	28 to 48 × 10 × 4" (71.1 to 121.9 × 25.4	19 × 10 ³ / ₄ × 3 ¹⁵ / ₁₆ "	15 ¹ / ₂ × 7 ⁹ / ₁₆ × 9 ¹ / ₄ "	13 ¹ / ₂ × 13 ¹ / ₂ × 8″	15 ¹ / ₂ × 7 ⁹ / ₁₆ × 9 ¹ / ₄ "
Cabinet specifications (L × W × D) Hole cutout	28 to 48 × 10 × 4" (71.1 to 121.9 × 25.4	$19 \times 10^{3}/_{4} \times 3^{15}/_{16}'' (48.3 \times 27.3 \times 9.9 \text{ cm})$ $19^{1}/_{8} \times 10^{7}/_{8}''$	15 ¹ / ₂ × 7 ⁹ / ₁₆ × 9 ¹ / ₄ "	13 ¹ / ₂ × 13 ¹ / ₂ × 8" (34.3 × 34.3 × 20.3 cm) 13 ⁵ / ₈ × 13 ⁵ / ₈ "	15 ¹ / ₂ × 7 ⁹ / ₁₆ × 9 ¹ / ₄ " (39.4 × 19.2 × 23.6 cm)
Cabinet specifications (L × W × D) Hole cutout (L × W) Frameless grill	28 to 48 × 10 × 4" (71.1 to 121.9 × 25.4 × 10.1 cm) -	$19 \times 10^{3}/_{4} \times 3^{15}/_{16}"$ $(48.3 \times 27.3 \times 9.9 \text{ cm})$ $19^{1}/_{8} \times 10^{7}/_{8}"$ $(48.6 \times 27.6 \text{ cm})$ $20^{1}/_{2} \times 12^{1}/_{4}"$	15 ¹ / ₂ × 7 ⁹ / ₁₆ × 9 ¹ / ₄ "	$\frac{13 \frac{1}{2} \times 13 \frac{1}{2} \times 8''}{(34.3 \times 34.3 \times 20.3 \text{ cm})}$ $\frac{13 \frac{5}{8} \times 13 \frac{5}{8}''}{(34.6 \times 34.6 \text{ cm})}$ $\frac{14 \frac{15}{16} \times 14 \frac{15}{16}''}{15 \times 14 \frac{15}{16}''}$	15 ¹ / ₂ × 7 ⁹ / ₁₆ × 9 ¹ / ₄ " (39.4 × 19.2 × 23.6 cm) -
Cabinet specifications (L × W × D) Hole cutout (L × W) Frameless grill dimensions (L × W)	28 to 48 × 10 × 4" (71.1 to 121.9 × 25.4 × 10.1 cm) -	$19 \times 10^{3}/_{4} \times 3^{15}/_{16}"$ $(48.3 \times 27.3 \times 9.9 \text{ cm})$ $19^{1}/_{8} \times 10^{7}/_{8}"$ $(48.6 \times 27.6 \text{ cm})$ $20^{1}/_{2} \times 12^{1}/_{4}"$ $(52 \times 31 \text{ cm})$	15 ¹ / ₂ × 7 ⁹ / ₁₆ × 9 ¹ / ₄ "	$\frac{13 \frac{1}{2} \times 13 \frac{1}{2} \times 8''}{(34.3 \times 34.3 \times 20.3 \text{ cm})}$ $\frac{13 \frac{5}{8} \times 13 \frac{5}{8}''}{(34.6 \times 34.6 \text{ cm})}$ $\frac{14 \frac{15}{16} \times 14 \frac{15}{16}''}{(38 \times 38 \text{ cm})}$	15 ¹ / ₂ × 7 ⁹ / ₁₆ × 9 ¹ / ₄ " (39.4 × 19.2 × 23.6 cm) -
Cabinet specifications (L × W × D) Hole cutout (L × W) Frameless grill dimensions (L × W) NCB size	28 to 48 × 10 × 4" (71.1 to 121.9 × 25.4 × 10.1 cm) - -	$19 \times 10^{3}/_{4} \times 3^{15}/_{16}"$ $(48.3 \times 27.3 \times 9.9 \text{ cm})$ $19^{1}/_{8} \times 10^{7}/_{8}"$ $(48.6 \times 27.6 \text{ cm})$ $20^{1}/_{2} \times 12^{1}/_{4}"$ $(52 \times 31 \text{ cm})$ C	15 ¹ / ₂ × 7 ⁹ / ₁₆ × 9 ¹ / ₄ " (39.4 × 19.2 × 23.6 cm) - -	$\frac{13 \frac{1}{2} \times 13 \frac{1}{2} \times 8''}{(34.3 \times 34.3 \times 20.3 \text{ cm})}$ $\frac{13 \frac{5}{8} \times 13 \frac{5}{8}''}{(34.6 \times 34.6 \text{ cm})}$ $\frac{14 \frac{15}{16} \times 14 \frac{15}{16}''}{(38 \times 38 \text{ cm})}$ G	15 ¹ / ₂ × 7 ⁹ / ₁₆ × 9 ¹ / ₄ " (39.4 × 19.2 × 23.6 cm) - -
Cabinet specifications (L × W × D) Hole cutout (L × W) Frameless grill dimensions (L × W) NCB size Product weight	28 to 48 × 10 × 4" (71.1 to 121.9 × 25.4 × 10.1 cm) - - 16.5 lb (7.5 kg)	$19 \times 10^{3}/_{4} \times 3^{15}/_{16}"$ $(48.3 \times 27.3 \times 9.9 \text{ cm})$ $19^{1}/_{8} \times 10^{7}/_{8}"$ $(48.6 \times 27.6 \text{ cm})$ $20^{1}/_{2} \times 12^{1}/_{4}"$ $(52 \times 31 \text{ cm})$ C $13.1 \text{ lb } (6 \text{ kg})$	15 ¹ / ₂ × 7 ⁹ / ₁₆ × 9 ¹ / ₄ " (39.4 × 19.2 × 23.6 cm) - - - 19.8 lb (9 kg)	$\frac{13 \frac{1}{2} \times 13 \frac{1}{2} \times 8''}{(34.3 \times 34.3 \times 20.3 \text{ cm})}$ $\frac{13 \frac{5}{8} \times 13 \frac{5}{8}''}{(34.6 \times 34.6 \text{ cm})}$ $\frac{14 \frac{15}{16} \times 14 \frac{15}{16}''}{(38 \times 38 \text{ cm})}$ G $18 \text{ lb } (8.2 \text{ kg})$	15 ¹ / ₂ × 7 ⁹ / ₁₆ × 9 ¹ / ₄ " (39.4 × 19.2 × 23.6 cm) - - - 19.8 lb (9 kg)
Cabinet specifications (L × W × D) Hole cutout (L × W) Frameless grill dimensions (L × W) NCB size Product weight	28 to 48 × 10 × 4" (71.1 to 121.9 × 25.4 × 10.1 cm) - - 16.5 lb (7.5 kg)	$19 \times 10^{3}/_{4} \times 3^{15}/_{16}"$ $(48.3 \times 27.3 \times 9.9 \text{ cm})$ $19^{1}/_{8} \times 10^{7}/_{8}"$ $(48.6 \times 27.6 \text{ cm})$ $20^{1}/_{2} \times 12^{1}/_{4}"$ $(52 \times 31 \text{ cm})$ C $13.1 \text{ lb } (6 \text{ kg})$	15 ¹ / ₂ × 7 ⁹ / ₁₆ × 9 ¹ / ₄ " (39.4 × 19.2 × 23.6 cm) - - - 19.8 lb (9 kg)	$\frac{13 \frac{1}{2} \times 13 \frac{1}{2} \times 8''}{(34.3 \times 34.3 \times 20.3 \text{ cm})}$ $\frac{13 \frac{5}{8} \times 13 \frac{5}{8}''}{(34.6 \times 34.6 \text{ cm})}$ $\frac{14 \frac{15}{16} \times 14 \frac{15}{16}''}{(38 \times 38 \text{ cm})}$ G $18 \text{ lb } (8.2 \text{ kg})$	15 ¹ / ₂ × 7 ⁹ / ₁₆ × 9 ¹ / ₄ " (39.4 × 19.2 × 23.6 cm) - - - 19.8 lb (9 kg)
Cabinet specifications (L × W × D) Hole cutout (L × W) Frameless grill dimensions (L × W) NCB size Product weight Shipping weight	28 to 48 × 10 × 4" (71.1 to 121.9 × 25.4 × 10.1 cm) - - - 16.5 lb (7.5 kg) 25 lb (11.3 kg)	$19 \times 10^{3}/_{4} \times 3^{15}/_{16}"$ $(48.3 \times 27.3 \times 9.9 \text{ cm})$ $19^{1}/_{8} \times 10^{7}/_{8}"$ $(48.6 \times 27.6 \text{ cm})$ $20^{1}/_{2} \times 12^{1}/_{4}"$ $(52 \times 31 \text{ cm})$ C $13.1 \text{ lb } (6 \text{ kg})$ $19 \text{ lb } (8.6 \text{ kg})$	15 ¹ / ₂ × 7 ⁹ / ₁₆ × 9 ¹ / ₄ " (39.4 × 19.2 × 23.6 cm) - - 19.8 lb (9 kg) 23 lb (9.7 kg)	$\frac{13 \frac{1}{2} \times 13 \frac{1}{2} \times 8''}{(34.3 \times 34.3 \times 20.3 \text{ cm})}$ $\frac{13 \frac{5}{8} \times 13 \frac{5}{8}''}{(34.6 \times 34.6 \text{ cm})}$ $\frac{14 \frac{15}{16} \times 14 \frac{15}{16}''}{(38 \times 38 \text{ cm})}$ G $\frac{18 \text{ lb} (8.2 \text{ kg})}{24 \text{ lb} (10.9 \text{ kg})}$	15 ¹ / ₂ × 7 ⁹ / ₁₆ × 9 ¹ / ₄ " (39.4 × 19.2 × 23.6 cm) - - 19.8 lb (9 kg) 23 lb (9.7 kg)
Cabinet specifications (L × W × D) Hole cutout (L × W) Frameless grill dimensions (L × W) NCB size Product weight Shipping weight	28 to 48 × 10 × 4" (71.1 to 121.9 × 25.4 × 10.1 cm) - - - 16.5 lb (7.5 kg) 25 lb (11.3 kg) ON-WALL	$19 \times 10^{3}/_{4} \times 3^{15}/_{16}'' (48.3 \times 27.3 \times 9.9 \text{ cm})$ $19^{1}/_{8} \times 10^{7}/_{8}'' (48.6 \times 27.6 \text{ cm})$ $20^{1}/_{2} \times 12^{1}/_{4}'' (52 \times 31 \text{ cm})$ C $13.1 \text{ lb } (6 \text{ kg})$ $19 \text{ lb } (8.6 \text{ kg})$ IN-WALL/4	15 ¹ / ₂ × 7 ⁹ / ₁₆ × 9 ¹ / ₄ " (39.4 × 19.2 × 23.6 cm) - - 19.8 lb (9 kg) 23 lb (9.7 kg) IN-ROOM	$\frac{13 \frac{1}{2} \times 13 \frac{1}{2} \times 8''}{(34.3 \times 34.3 \times 20.3 \text{ cm})}$ $\frac{13 \frac{5}{8} \times 13 \frac{5}{8}''}{(34.6 \times 34.6 \text{ cm})}$ $\frac{14 \frac{15}{16} \times 14 \frac{15}{16}''}{(38 \times 38 \text{ cm})}$ G $\frac{18 \text{ lb} (8.2 \text{ kg})}{24 \text{ lb} (10.9 \text{ kg})}$ IN-CEILING/8	15 ¹ / ₂ × 7 ⁹ / ₁₆ × 9 ¹ / ₄ " (39.4 × 19.2 × 23.6 cm) - - 19.8 lb (9 kg) 23 lb (9.7 kg) CENTER
Cabinet specifications (L × W × D) Hole cutout (L × W) Frameless grill dimensions (L × W) NCB size Product weight Shipping weight PRODUCT NUMBERS Painted finish	28 to 48 × 10 × 4" (71.1 to 121.9 × 25.4 × 10.1 cm) - - - 16.5 lb (7.5 kg) 25 lb (11.3 kg) ON-WALL 34006-1000-4	$19 \times 10^{3}/_{4} \times 3^{15}/_{16}'' (48.3 \times 27.3 \times 9.9 \text{ cm})$ $19^{1}/_{8} \times 10^{7}/_{8}'' (48.6 \times 27.6 \text{ cm})$ $20^{1}/_{2} \times 12^{1}/_{4}'' (52 \times 31 \text{ cm})$ C $13.1 \text{ lb } (6 \text{ kg})$ $19 \text{ lb } (8.6 \text{ kg})$ IN-WALL/4	15 ¹ / ₂ × 7 ⁹ / ₁₆ × 9 ¹ / ₄ " (39.4 × 19.2 × 23.6 cm) - - 19.8 lb (9 kg) 23 lb (9.7 kg) IN-ROOM 24006-4000-7	$\frac{13 \frac{1}{2} \times 13 \frac{1}{2} \times 8''}{(34.3 \times 34.3 \times 20.3 \text{ cm})}$ $\frac{13 \frac{5}{8} \times 13 \frac{5}{8}''}{(34.6 \times 34.6 \text{ cm})}$ $\frac{14 \frac{15}{16} \times 14 \frac{15}{16}''}{(38 \times 38 \text{ cm})}$ G $\frac{18 \text{ lb} (8.2 \text{ kg})}{24 \text{ lb} (10.9 \text{ kg})}$ IN-CEILING/8	15 ¹ / ₂ × 7 ⁹ / ₁₆ × 9 ¹ / ₄ " (39.4 × 19.2 × 23.6 cm) - - 19.8 lb (9 kg) 23 lb (9.7 kg) <u>CENTER</u> 24007-4000-1

DIMENSIONS

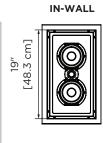
Pedestal

-





ON-WALL



-



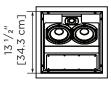


IN-ROOM

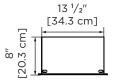
24026-4000-5



IN-CEILING

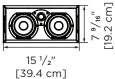


-





24022-4000-1





- TRIAD

Copyright ©2018, Control4 Corporation. All rights reserved. Control4, Triad, and the Triad logo are registered trademarks or trademarks of Control4 Corporation or its subsidiaries in the United States and/or other countries. All other names and brands may be claimed as the property of their respective owners. All specifications subject to change without notice.

10" [25.4 cm]

> 201-34006-A 2018-05-16 LW