

# **DATA SHEET**



# **BENEFITS**

## STUNNING WI-FI PERFORMANCE

Provide a great user experience no matter how challenging the environment with BeamFlex+™ adaptive antenna technology and a library of 64 directional antenna patterns.

#### **SERVE MORE DEVICES**

Connect more devices simultaneously with two MU-MIMO spatial streams and concurrent dual-band 2.4/5GHz radios while enhancing non-Wave 2 device performance.

# **AUTOMATE OPTIMAL THROUGHPUT**

ChannelFly™ dynamic channel technology uses machine learning to automatically find the least congested channels. You always get the highest throughput the band can support.

## **MULTIPLE MANAGEMENT OPTIONS**

Manage the A510 from the cloud, with on-premises physical/virtual appliances, or without a controller.

## **BETTER MESH NETWORKING**

Reduce expensive cabling, and complex mesh configurations by checking a box with SmartMesh™ wireless meshing technology to dynamically create self-forming, self-healing mesh networks.

By definition, small and medium-size projects host a smaller number of users and devices. But high-performance Wi-Fi is just as important to each and every one of them. People are still accessing the same bandwidth-hungry applications and cloud services they would use anywhere else. Users and guests still expect consistent, reliable connectivity wherever they roam.


The A510 802.11ac Wave 2 access point delivers the ideal combination of performance, reliability, and coverage for medium-density indoor locations. Using the same patented technologies found in our premier high-density APs, it supports data rates up to 1.2Gbps, along with industry-leading Wi-Fi intelligence to extend range and mitigate interference.

The A510 802.11ac Wave 2 Wi-Fi AP and switch incorporates patented technologies found only in the Ruckus Wi-Fi portfolio.

- Extended coverage with patented BeamFlex+ utilizing multi-directional antenna patterns.
- Improve throughput with ChannelFly, which dynamically finds less congested Wi-Fi channels to use.

Additionally, the A510 provides next-generation 802.11ac features like MultiUser MIMO (MU-MIMO) connectivity. It can simultaneously transmit to multiple client devices, drastically improving airtime efficiency, overall throughput for all users—even those with non-Wave 2 clients.

Whether you're deploying ten or ten thousand APs, the A510 is also easy to manage through Ruckus' appliance, virtual and cloud management options.



### **ACCESS POINT ANTENNA PATTERN**

Ruckus' BeamFlex+ adaptive antennas allow the A510 AP to dynamically choose among a host of antenna patterns (up to 64 possible combinations) in real-time to establish the best possible connection with every device. This leads to:

- Better Wi-Fi coverage
- Reduced RF interference

Traditional omni-directional antennas, found in generic access points, oversaturate the environment by needlessly radiating RF signals in all directions. In contrast, the Ruckus BeamFlex+ adaptive antenna directs the radio signals per-device on a packet by-packet basis to optimize Wi-Fi coverage and capacity in real-time to support high device density environments. BeamFlex+ operates without the need for device feedback and hence can benefit even devices using legacy standards.

Client Composite BeamFlex+

Pattern

Figure 1. Example of BeamFlex+ pattern

Figure 2. A510 2.4GHz Azimuth Antenna Patterns



Figure 3. A510 5GHz Azimuth
Antenna Patterns



Figure 4. A510 2.4GHz Elevation Antenna Patterns

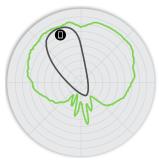
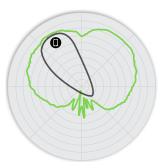


Figure 5. A510 5GHz Elevation Antenna Patterns



Note: The outer trace represents the composite RF footprint of all possible BeamFlex+ antenna patterns, while the inner trace represents one BeamFlex+ antenna pattern within the composite outer trace.

WI-FI	
Wi-Fi Standards	• IEEE 802.11a/b/g/n/ac Wave 2
Supported Rates	802.11ac: 6.5 to 867Mbps (MCS0 to MCS9, NSS = 1 to 2 for VHT20/40/80)     802.11n: 6.5 Mbps to 300Mbps (MCS0 to MCS15)     802.11a/g: 54, 48, 36, 24, 18, 12, 9, 6Mbps     802.11b: 11, 5.5, 2 and 1 Mbps
Supported Channels	• 2.4GHz: 1-13 • 5GHz: 36-64, 100-144, 149-165
МІМО	• 2x2 SU-MIMO • 2x2 MU-MIMO
Spatial Streams	• 2 SU-MIMO • 2 MU-MIMO
Channelization	• 20, 40, 80MHz
Security	WPA-PSK, WPA-TKIP, WPA2 AES, 802.11i, Dynamic PSK WIPS/WIDS
Other Wi-Fi Features	WMM, Power Save, Tx Beamforming, LDPC, STBC, 802.11r/k/v Hotspot Hotspot 2.0 Captive Portal WISPr

RF			
Antenna Type	<ul> <li>BeamFlex+ adaptive antennas with polarization diversity</li> <li>Adaptive antenna that provides up to 64 unique antenna patterns per band</li> </ul>		
Antenna Gain (max)	<ul><li>2.4GHz: 1dBi</li><li>5GHz: 3dBi</li></ul>		
Peak Transmit Power (aggregate across MIMO chains)	• 2.4GHz: 26dBm • 5GHz: 25dBm		
Minimum Receive Sensitivity <sup>1</sup>	• -101dBm (2.4GHz) • -96dBm (5GHz)		
Frequency Bands	• ISM • U-NII-1 • U-NII-2A • U-NII-2C • U-NII-3	5.47-5.725GHz	

2.4GHZ RECEIVE SENSITIVITY			
HT20		HT40	
MCS0	MCS7	MCS0	MCS7
-95	-77	-92	-74

5GHZ RECEIVE SENSITIVITY						
VH	T20	VHT40		VHT40 VHT80		T80
MCS0	MCS7	MCS0	MCS7	MCS0	MCS7	
-96	-77	-93	-75	-90	-72	

2.4GHZ TX POWER TARGET		
Rate	Pout (dBm)	
MCS0 HT20	22	
MCS7 HT20	19	

5GHZ TX POWER TARGET		
Rate	Pout (dBm)	
MCS0 VHT20	22	
MCS7 VHT20	19	
MCS0 VHT40, VHT80	22	
MCS7 VHT40, VHT80	19	

PERFORMANCE AND CAPACITY	
Peak PHY Rates	<ul><li>2.4GHz: 400Mbps</li><li>5GHz: 867Mbps</li></ul>
Client Capacity	Up to 512 clients per AP
SSID	• Up to 31 per AP

RUCKUS RADIO MANAGEMENT		
Antenna Optimization	BeamFlex+     Polarization Diversity with Maximal Ratio     Combining (PD-MRC)	
Wi-Fi Channel Management	ChannelFly     Background Scan Based	
Client Density Management	<ul> <li>Adaptive Band Balancing</li> <li>Client Load Balancing</li> <li>Airtime Fairness</li> <li>Airtime-based WLAN Prioritization</li> </ul>	
SmartCast Quality of Service	<ul><li>QoS-based scheduling</li><li>Directed Multicast</li><li>L2/L3/L4 ACLs</li></ul>	
Mobility	SmartRoam	
Diagnostic Tools	Spectrum Analysis     SpeedFlex	

NETWORKING	
Controller Platform Support	SmartZone ZoneDirector Unleashed <sup>2</sup> Cloud Wi-Fi Standalone
Mesh	<ul> <li>SmartMesh™ wireless meshing technology. Self- healing Mesh</li> </ul>
IP	• IPv4, IPv6
VLAN	802.1Q (1 per BSSID or dynamic per use based on RADIUS)     VLAN Pooling     Port-based
802.1x	Authenticator & Supplicant
Tunnel	• L2TP, GRE, Soft-GRE

 $<sup>^{\</sup>rm 1}$  Rx sensitivity varies by band, channel width and MCS rate.  $^{\rm 2}$  Refer to Unleashed datasheets for SKU ordering information.

NETWORKING	
Policy Management Tools	<ul> <li>Application Recognition and Control</li> <li>Access Control Lists</li> <li>Device Fingerprinting</li> <li>Rate Limiting</li> </ul>

PHYSICAL INTERFACES	
Ethernet	• 2 x 1GbE ports, RJ-45, PoE in on one port
USB	USB 2.0 port, Type A connector

PHYSICAL CHARACTERISTICS		
Physical Size	• 16.8(L) x 16.5(W) x 4.1(H) cm • 6.6 (L) x 6.49(W) x 1.6(H) in	
Weight	• 350g (0.77oz)	
Mounting	Wall, Drop ceiling, Desk     Secure bracket (sold separately)	
Physical Security	Hidden latching mechanism  Kensington lock  T-bar Torx  Bracket (902-0108-0000) Torx screw & padlock (sold separately)	
Operating Temperature	• 0°C (32°F) to 50°C (122°F)	
Operating Humidity	• Up to 95%, non-condensing	

POWER <sup>2</sup>	
Power Supply	Maximum Power Consumption
802.3af	• 12.6W
DC Input 12 VDC 10A	• 11.9W

CERTIFICATIONS AND COMPLIANCE	
Wi-Fi Alliance <sup>4</sup>	<ul> <li>Wi-Fi CERTIFIED™ a, b, g, n, ac</li> <li>Passpoint®, Vantage</li> </ul>
Standards Compliance <sup>5</sup>	<ul> <li>EN 60950-1 Safety</li> <li>EN 60601-1-2 Medical</li> <li>EN 61000-4-2/3/5 Immunity</li> <li>EN 50121-1 Railway EMC</li> <li>EN 50121-4 Railway Immunity</li> <li>IEC 61373 Railway Shock &amp; Vibration</li> <li>UL 2043 Plenum</li> <li>EN 62311 Human Safety/RF Exposure</li> <li>WEEE &amp; RoHS</li> <li>ISTA 2A Transportation</li> </ul>

SOFTWARE AND SERVICES		
<b>Location Based Services</b>	• SPoT	
Network Analytics	SmartCell Insight (SCI)	
Security and Policy	Cloudpath	

ORDERING INFORMATION	
901-A510-XX00	Concurrent dual band 802.11ac AP, no power adapter

See Ruckus Price List for country-specific ordering information. Warranty: Sold with a limited lifetime warranty. For details see: http://support.ruckuswireless.com/warranty.

OPTIONAL ACCESSORIES	
902-0108-0000	Spare, Accessory Mounting Bracket with padlock support
902-0120-0000	Spare, Accessory Mounting Bracket
902-0195-0000	Spare, T-bar ceiling mount kit for R510 and other APs for mounting to flush frame ceiling
902-0173-XXYY	Power Adapter, AC/DC wall plug,100-240Vac 50/60Hz
902-0162-XXYY	PoE injector (sold in quantities of 10 or 100)

XX: US/KS/JP/Z2/WW For expansion of XX and YY: Please consult current Ruckus Price List. Region availability subject to Certification Date per region.



 $<sup>^{\</sup>rm 3}$  Max power varies by country setting, band, and MCS rate.  $^{\rm 4}$  For complete list of WFA certifications, please see Wi-Fi Alliance website.

<sup>&</sup>lt;sup>5</sup> For current certification status, please see price list.